

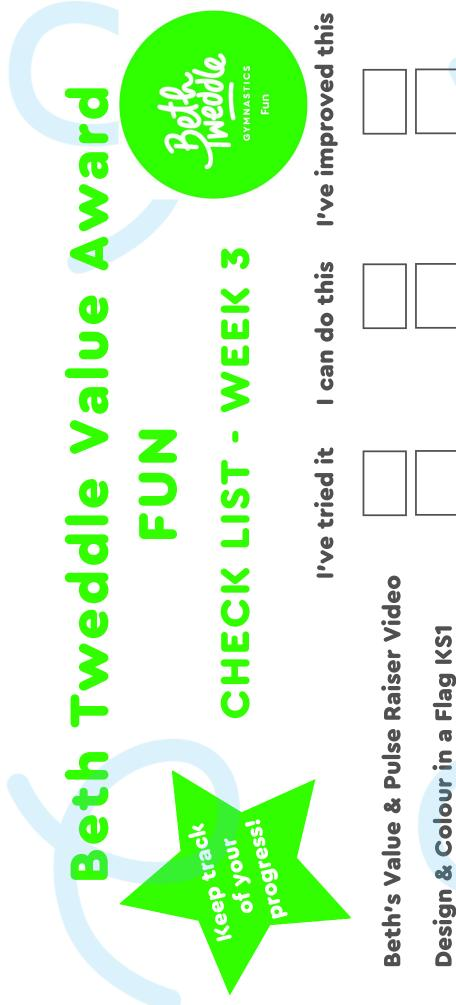
GYMNASTICS

Beth Tweddle Value Awards

Week 3 FUN




Fun



Match the Flag to the Country KS2 Jump and Stop

30 Second Participation Challenge





Please make sure you work to your own ability on each task, ask an adult for support and have fun.

Check out Beth's Fun and Pulse Raiser Video below!



KNOWLEDGE AND UNDERSTANDING FROM HOME

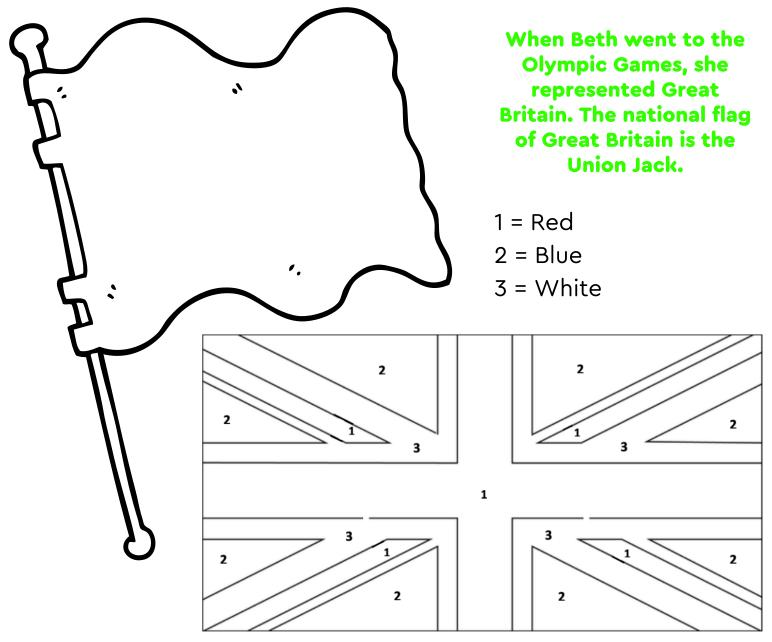
Know Your Flags - KS1

Who do we need?

Child plus support from an adult.

What to do:

- 1. Design your own flag. Use lots of different colours and shapes.
- 2. Colour in the Union Jack by using the numbers.



KNOWLEDGE AND UNDERSTANDING FROM HOME

Know Your Flags - KS2

Who do we need?

Child plus support from an adult.

What to do:

1. Have a look at the flag and find out which country that flag belongs.

2. Then name a sports person from that country and what sport they participate in.

| Flag | Country | Sports person from that country and their sport |
|--------------|---------|---|
| * | | |
| | | |
| | | |
| | | |
| | | |
| | | |
| \mathbf{X} | | |
| | | |
| | | |
| | | |

Challenge: Can you find these countries on a map?

PHYSICAL LITERACY FROM HOME

Improve your listening whilst having fun and performing fundamental movements

Who do we need?

Anybody in the family.

What to do:

- Get another person or a few people and a clear space. One person needs to be the commander
- The commander will tell the individuals that they will be following commands given by them. To start with, there will only be two commands "jump" and "stop". They will jump when the word jump is said and they will stop on the spot when stop is said.
- This can be done as many times as you like.
- To progress this, tell the individuals you are going to swap the meanings of the commands so jump means stop on the spot and stop means jump.
- This can be done as many times as you would like

Advance options:

 Have more commands and actions and mix the words up more. Example: Walk, clap, hop, jog

Beth's Top Tips

- 1. Listen careful to what the person giving out the instruction is saying.
- 2. Listen to the instructions about each word as the action you need to do may not be what is being said
- 3. Do not have too many different actions and meanings as everyone may get confused

Challenge

How many actions and mix ups can you have going at once with everyone still able to join in?



30 SECOND PARTICIPATION CHALLENGE!

