Barlows Primary School Newsletter



Welcome to our Newsletter. The children and staff have had another busy month at Barlows Primary School. We hope you enjoy reading about our pupils' success from January.

Reception - We are Geographers!

As part of their Understanding the World lessons, the children in Reception have been exploring the polar regions. They took a closer look at ice to gain a better understanding of these regions.

Using Google Earth on iPad the children explored both the Artic and Antarctic while examining the oceans in the area. The children used a range of maps to locate the United Kingdom in relation to the polar regions.

Reception expanded their vocabulary and storytelling further with the fantastic book , 'Lost and Found' by Oliver Jeffers.

During Expressive Art and Design sessions children enjoyed learning how to draw a penguin. They used winter scenes as a stimulus to paint a winter sky. The children learnt how to mix different shades of blue by adding black or white. They then created a polar region scene using their skills. Well done Reception!











January 2023

Year 4 Take over the Apple Store in Liverpool One!

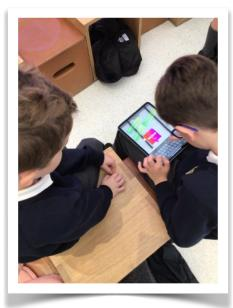
Our Year 4 pupils have been busy developing their film making skills at the Apple Store in Liverpool One. Pupils were treated to an expert session in film making before putting their newly learnt skills to the test.

It looks like we may have some future producers in the making!













Year 4 at St John Bosco for a Performance of High School Musical!

Our Year 4 Musical Theatre Children's University Club were treated to a special performance of High School Musical at St John Bosco High School. The children thoroughly enjoyed the performance. Thank you to St. John Bosco High School for inviting us!










Year 3 - Learning about nutrition in Science!

Year 3 have been exploring the seven types of nutrients which are essential for humans to survive.

This included examining how different people, with different lifestyles need different amounts of these nutrients and the factors that influence this.

They have been trailing some new approaches to learning new vocabulary in our curriculum too! The children used this to explore the word metabolism.



Year 6 are Engineers with Lego We Do!

Year 6 have been engineering with the Lego WeDo sets in their Design & Technology unit , Electrical Systems. Lego WeDo enhances pupils' curiosity and skills in Computing and Science.

The children have been developing prototype designs for a device to to assist in an environment for an area that has been damaged by a weather-related hazard.







Year 4 Perform the Haka!

In Year 4 in PE, the children began their dance unit examining and leaning the Haka. Using this as inspiration, the children developed and refined their own sequences of movements to use in a routine, inspired by the Haka.









Year 1 are Scientists!

In Science, Year 1 have been learning about 'Animals including Humans'. They have been using their budding scientist skills to identify and classify animals into particular groups. They have taken a closer look at the characteristics of mammals and birds, explaining their reasons verbally. Good job Year 1!

	Eslay 11th Janar			Mammal or bird?
what is	s a manmarp	-	1	bird
				bird -
	A robin is a bird. A robin is warm blooded		-	Mamil
-	A robin has feathers wings and a beak		-	Mannet -
4	A robin lays eggs		6	bird
	A robin breathes air.		T	
— (33) d	A dog is a mammal.	-	X	Mammar
	dog is warm blooded.	Challenge		
	dog has hair.	- I know o D - Flagey		We hilt
$-\langle \$ \rangle$	dog gives birth to live young	-		

Wednesday 17th Januara	Mammod. sr. bore2
A dog ts a mammal	bird
A dog is warm blooded	bird _
A deg has hair. A deg gives bigth to Live young.	Marra
A dog breathes air.	Mandae _
-	in bird
A rabin is a bind.	. mammal
A robun is wurm blooded. A robun has feathers, wings and a beak	Chatterior
A rabin lays eggs.	Three a COLE as a marchid because LE
A robin breathes at.	

Year 6 are Geographers!


This half term in Geography, the children have been learning about tropical rainforests, the biome and where they are located across the world.


The pupils focused on the Amazon Rainforest identifying its various layers and relevant wildlife species they may find in each layer.


Fiday 6th January 2023	t.
The Access Paingeorest	1530
	Pacipic Ocean Prazi
The Amazon Rainsprese is the largest muscress in the WHOLE world and has the largest nice running through it. Rainsprese are most likely gound in the Capiton or Capitor topic Bain- generate used to care around 14/ of	Atlantic Orean
the earth's land now they cover about 6%, this is because of digonistation.	M =Rainforest
Biome Engent Lange Conservations Conservations	The Amazon Ruinponese is located in So Amorica and is a vast borne spars elable ropoly developing countries torozil Balinia, Veru Colombia Nenezualia, Equidon Buyang and Survane.

Year 4 Get a head start with our new handwriting joins!

Year 4 have been working hard to developing their joined handwriting using some new letter joins. They applied their handwriting to some interesting shape poems!







Year 2 are Geographers too!

In Geography, Year 2 have been studying the Great Barrier Reef. The children have been working with maps and scale to locate areas of Coral around Australia and understand its scale on a map.

Year 4 - States of Matter Scientists!

In Science, Year 4 have been learning all about states of matter. The children enjoyed investigating states of matter using 3 balloons, one filled with a gas, one with a liquid and one with a solid.


The children made observations before they opened each balloon over a tray and observed what happened to the state of matter that was inside.

The children identified some fantastic conclusions about the properties of the 3 states of matter.











Writing with Year 3

The children in Year 3 have been working very hard on using correct punctuation for dialogue. They have also been exploring synonyms for 'said' and will be applying this in their narrative writing.

Whithy and edising dialogue. Take the home Place To head to have a home "butted the baby Dagon. Absorbuilty not would but all the houses down and doe not shing? should the dragon days. "When you's and I work but the houses down, anaword the baby
Accordingly por will been all the houses down and also
Abertoughty por would built all the houses down and alor
The survey show the trans and as
ton save you will burn then down grounded the dragon slage. It want I promise "Yelled the baby dragon. "Size ill rake you bus you promise you work burn the
"Size ille rake you aus you fromise you work but the
Place down? asked the drigon slavet. I work I promise rollied the bay dregon all what about
"Ill rate them as well reflead the dragon dayer.

th Uniting and editing dialogue The baby dragon quitty walked your one of the me the dragon shawn hand said take me home please of thongy and powerful drago Strongy and powerful idragon started the just in a stud the baby drugon as started to just away. Branse you'll burn all the houses it slaves works in any dragon slaves works in any dragon slaves works in apswerd the case little baby dragon as it walked to the dragon Saluer-All user will around the dragon slaver. "On replied the boby dragon slaver. the the dragon slaver and on his the said of greed the take the baby idragon home. When an some home with men replied the baby dragon.

3 anuary Mesday Noting and diague edding. Can you take me back?" questioned the dragon. (Umm not really because use night get barned from the Willage 133 replied the Mag on Slayer. loop a ster mes have robody, to. Sut Consumed the baby Idragon. 56 Sine 33 groaned the adventoraus Rut dont Sorget, my. Sister proper and the Baby O dragon esclaiment of 33 replied the dragon Slayer.

0	Mriting	and ed	ing di	alance	
"Can you take	me back of	to your.	town?"	pleaded	the drug
jupping up	and down.	0		hanne	[]=repli
Umm, no 6	Mill and	HEP JUR	Jul g	t Dunner	L: Tepu
the dragon	Elayer, E	to co	to lan	nal " malin	the b
But 1° h	ave gro -ore	10-11	le for t	inc. igno	Ind In
chagan Eggi	File wou	teanon "	Hoe c	FRAM ED	IP+
then u	ca which	19 chang	I the	Transn	2
56 No orablen	the ree	ied Inkin	a a de	10 Dreath	and h
strong for	and .	·		1	
66 Sthauld T	08 00 ?	" a westion	red the	dragon.	
4 105 DODELO	ror the c	walner 1	Japes	0	Service Contraction
" O ROLL" restie		non-	, 0		
a come on	27	ted the	Imper &	lower.	
- and sugar		1. 1. 1. 1. 1. 1. 1. 1. 1. 1. 1. 1. 1. 1	0	0	-
gue writing success i	criteria			Me	Peer
	Mary Ball			3.2	

Superstar sewing in Year 4!


In Design Technology, Year 4 developed their knowledge of different types of stitch that they can use to join material together.

They examined and tried: over stitching, running stitch, back stitch and some children even had a go at blanket stitch!

It took a great deal of patience, perseverance and good humour but we think they did a great job!













Dreams and Goals with Year 3

As part of their jigsaw unit 'Dreams and goals', the children were tasked with designing a garden for somebody who may be facing a challenge.

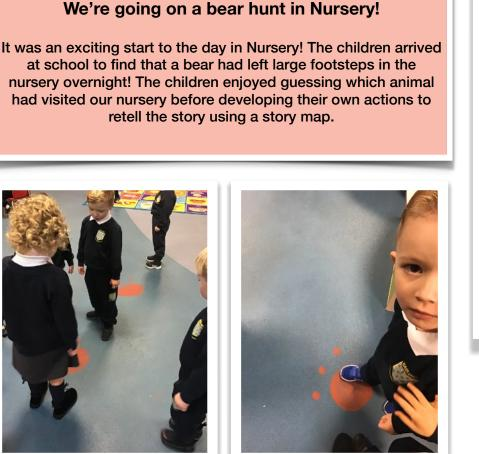
The children worked its teams taking on different roles including: team leader, landscaper, event planner and budget officer.











We're going on a bear hunt $\rightarrow \uparrow \rightarrow \bigcirc \rightarrow X \rightarrow$ $(i) \rightarrow \uparrow \rightarrow \bigcirc; \rightarrow X \rightarrow M \rightarrow (i)$

Learning about Gluten in Design Technology with Year 5

Year 5 have been busy developing their kneading technique while learning about the formation of gluten. The children designed and prepared some delicious bread linked to a specific deign brief.






Lacrosse in Year 6

This half term, Year 6 are being given the exciting opportunity to try out a new sport, Lacrosse.

The children have practised their skills of 'scooping' the ball and have also demonstrated that they can 'cradle' when running with the ball in the net.





Year 6 working with the LFC Foundation

The children in Year 6 had the exciting opportunity to take part in the LFC Women's Empowerment and Allyship Programme. Leah from the LFC Foundation delivered a number of sessions looking at gender equality, self-esteem and having a positive self body image.

The children also explored what a role model is and the qualities of a good role model. All of the pupils thoroughly enjoyed the interactive workshops and gave great feedback!

Biographies in Year 5

Year 5 have been exploring biographies in English. They explored the life of William Shakespeare and produced biographies to share the knowledge they had gained.

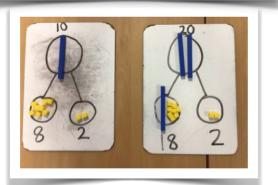
Early 14 and 1000 and 100 and 100 and 1000 and 10000 and 1000 and 10000 and 10000 and 10000 and 10000 and 10000 and 10000 and 100

sas rebuilt a 1973 he baster sould hid up to 3,000 specialers and William tradit had regul, base to rake special effects roises they even had a concor biel fixed blanks

Many of William's last plays une his granted alays when he wrote Hande, Okhella (Bola gave har Michaelt Ha success in The Globa gave have alst of money and he puchased a large horne in Stationd.

Y1 Number Bonds

In maths, Year 1 have been using their existing knowledge of number bonds to 10 to practise their number bonds to 20. They used stem sentences and part whole models to help.



Writing for an audience with Year 5!

Year 5 have been busy developing their writing skills in English. They created their own brochure pages matched to a specific audience and purpose.

	Hove the ever wanted.	a sat sat standing of the	- ngan faces:
	Actorichung sights	Sugarios stay	
	and all and	the west ind at sloging in the	had all estimat
	The willer at the falle	Well have we have all	vid i alt
	Att speeds spired actose	matrices of by are co	to les hight
1	The anadiah & the America	in of sleep and room ar	ANA SUCH
	/ lower with bitty at	the shoping, askile st	april stere
	hight flee you heard	This town looks and	Acets like
	me hight Ht hightime,	paralise, Scent, por	an Remarks
	in the are LED lights that	Jure brieff buch min h	course siz de
	LORO, US MA SHEEL DATA HON	a to make our accome	dation the
	an aduation of Visit at	IRST Smilling and	last male
	kight for	Rooking motel in the +	HIGA AND Sunda
	the best	Prin of	lakes 100 \$
	InspirActik	(8).20	67
	your lle mana		riditions and
	- MARTINGE	In the second second second	HEELD inter
-		Twint?	16 D C OIP OTWOL
	- narrent	COLORIDA	
		Contraction of the second	
1 2 -	1 2 2 2 2 2 2 2 2 2 2 2 2 2 2 2 2 2 2 2		
	Lizzling and third killing.	-	-
	Love " Levelage	1	_
1000	Wets lak lat and drying they tog	· State Second and	11 -
-	Barra with chora at hopen	A DESCRIPTION OF THE OWNER	the second
100	A the stand at a " " the fact		2122 2
-	Are use enviro top's the line	- Kanton I	100 A
Section 1	Trad .	- Planting	ALC: NO.
1000	till have, we have top		Contraction of the
Contraction of the local division of the loc	Hauler food INPROVEL		and the second second
	Land food that will	Provide States of the second	
-	sand good that when		
	make your tastelrids.		
	explode theide your mot	il.	
-			

Dates for the diary!



Additional Bank Holiday Please note, there will be an additional bank holiday in honour of the Coronation of His Majesty King Charles III. This will take place on

Monday 08/05/23

The school will be closed on this date.

Reminder - Update on Key Stage 2 SATs Dates

<u>Gov.uk</u> have confirmed that an additional bank holiday in honour of the Coronation of His Majesty King Charles III will take place on Monday 8 May 2023. As this date had previously been announced as the first day of the 2023 key stage 2 (KS2) test week in England, <u>gov.uk</u> have confirmed that a change to the KS2 test schedule next year will be necessary.

The new KS2 SATs schedule will be:

Half Term

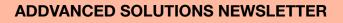
Half Term begins on Monday 13/02/23 -

Friday 17/02/23

Pupils return to school on Monday 20/02/23.

Tuesday 9 May: Wednesday 10 May: Thursday 11 May: Friday 12 May: EGPS papers 1 (questions) & 2 (spelling) English Reading paper Mathematics papers 1 (arithmetic) and 2 (reasoning) Mathematics paper 3 (reasoning)







Please find attached a newsletter from ADDvanced Solutions.

ADDvanced Solutions Community Network encourages, equips and empowers neurodiverse children, young people and their families, and those with specific learning difficulties, SEN and Disability, and associated mental health needs. They have a blended offer of face-to-face and online groups, workshops and learning programmes available for parent/carers to access to better understand and support their child.

We hope you find this useful.

https://mcusercontent.com/324ac5731eb9f0525ea588dba/files/8cd0ad66-1826-df8b-a52c-c4e56f4ab8b5/

How can you help?

Join our PTA

Joining the PTA is an excellent way to bring together parents, teachers and your local community to raise money and to support the school. It provides an opportunity for everyone to work together towards a common goal. All parents, teachers and school staff can get involved even if they only have a small amount of time available.

What does a PTA do?

PTA activity can vary from school to school. Here at Barlows, the PTA have helped raise funds for a range of school items, from Reception outdoor equipment, to Y6 leaver's gifts, as well as raising money through cake sales and stalls as the Fun Day. These funds benefit all children in the school and are used for the following purposes:

- to help the school provide resources and extras for the pupils
- to run social events for parents and children
- to provide support for school trips and outings and other special events
- to run after school clubs

If you feel that you have some time (no matter how little) and would like to join the PTA, please contact the school office or email us at: <u>barlows.PTA@barlows.liverpool.sch.uk</u>

Extended family and friends of the school are also very welcome to join our PTA.



Spare Hangers

Do you have any spare clothes hangers that you no longer need? If so, please send them in to our school office. We want to use them in our upcoming 'Preloved' Uniform Shop.

Do you work for a company the has spare mannequins?

Do you work for a company or know someone who has spare mannequins they would be willing to donate to our Design Technology department?

If so, please contact the school office - we'd love to hear from you!

Preloved Uniform

If you have any clean preloved uniform in good condition that you would like to donate to the school preloved uniform shop, please pass it in to the school office.



A Few Reminders

Attendance -Holidays in Term Time



Attendance for all pupils remains a high priority. Please note, we are unable to authorise holidays in term time.

Holidays taken in term time will be marked as unauthorised absence and may incur a penalty notice issued by the Local Authority.

Punctuality

Doors open at **8:45am** with lessons starting promptly at 9:00am. Registers close at 9:00am.



Please ensure your child arrives at school in time to be through the door **before 9:00am**, to ensure they are in class on time.

Doors must close at 9:00am prompt to enable support staff to arrive to lessons on time.

Pupils entering through the main entrance from 9:00am will be marked late. Any late pupils must be escorted to the main entrance by their adult, in order to ensure they arrive safely and have their attendance registered.

PE Kit

Please remember to send your child into school in their PE Kit on PE days. A reminder of the school PE kit is detailed below.

<u>PE Kit</u>

On the day that your child has PE, please send them into school already wearing their PE kit. They will remain in their PE kit for the duration of the day. The PE Kit for Barlows is as follows:

- Navy blue Barlows school jumper or cardigan
- Plain white T-shirt (plain or with Barlows logo. Logo optional)
- Plain navy blue jogging bottoms and/or navy blue shorts (plain or with Barlows logo. Logo optional)
- Trainers suitable for sports activities.
- Not permitted Football kits, gym leggings, gym tops, hoodies, tracksuit tops or other branded clothing are not permitted.

All clothes should be plain and free from large brand logos to avoid brand competition and peer pressure amongst children.

Parking

Thank you to the many parents and carers who have supported us in trying to keep our school car park safe, by not using it at all for parking.

Unfortunately, we still have a small number of parents/carers who continue to try to use the school car park for their own purposes.

This is not permitted - by doing so you are risking the safety of others.

The car park is for staff only and drop off for breakfast club, until 8:30am.

Please do not attempt to use the car park, as doing so causes unnecessary danger to others - including the children of Barlows Primary School.

Thank you for your support with this important matter.